ORBIS SICAV JAPAN EQUITY FUND YEN & EURO CLASSES FACT SHEET AT 31 AUGUST 2010



The Fund remains fully invested in Japanese equities. It aims to earn higher returns than the Japanese stockmarket and has a benchmark of the TOPIX Index, including income measured in Japanese yen or hedged into euro. This Fund offers an investment in Japanese equities through the following classes: Orbis Japan Equity (Yen)* is fully exposed to the Japanese yen. Orbis Japan Equity (Euro) hedges its currency exposure into euro.

	Yen Class	Euro Class	
Price	¥1,917	€13.00	
Size	¥196 billion	€42 million	
FX Rate	¥/\$ 84.06	\$/€ 1.2680	
Minimum	\$50,000		
Load	None		
Dealing	Weekly (Thursday)		
Fee	0.5%-2.5% performance based		

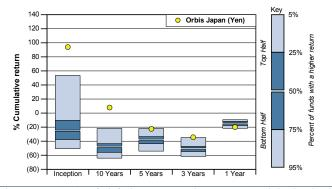
Independent Ratings Standard & Poor's AAA **OBSR AA** PORTFOLIO TRACK RECORD Commentary

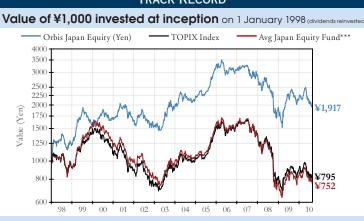
In August, the Japanese yen hit a 15-year high against the US dollar. We have been fortunate that your Fund's recent focus on domestic stocks, rather than exporters, has helped contain the damage. On the other hand, our stock selection in Japanese financial shares has significantly detracted from your Fund's performance. While this is disappointing, we continue to find Japan's broader valuation picture encouraging. Valuations across the Japanese stockmarket as a whole are undemanding, and your Fund's holdings are especially attractive by most measures of value. For those Members who may be concerned about yen exposure at current levels, we note that our Japan strategy is also accessible through similar investment vehicles that are not only denominated in US dollars or euro, but are also hedged into those currencies.

Fund Information

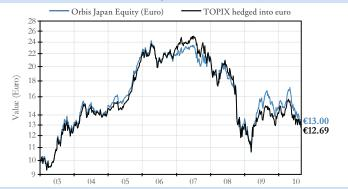
Sector Allocation		% of Fund	% of TOPIX
Consumer Non-Durables		31	18
Financials		31	14
Cyclicals		18	40
Information and Communications		17	6
Technology		3	16
Utilities		0	6
Total	_	100	100
Top 10 Holdings	%		%
Mitsubishi UFJ Financial	7.3	SBI Holdings	4.9
Rakuten	7.3	PARK24	4.7
Dai-ichi Mutual Life Insurance	5.4	Nomura Research Ir	astitute 4.3
Sundrug	5.3	Toyota Motor	4.2
Sumitomo Mitsui Financial	5.2	Daiwa Securities	3.8
		Total	52.4

Ranking within Japan equity fund peer group**





Value of €10 invested at inception on 1 January 2003 (dividends reinvested)



Performance in class currency (net of fees)

% Returns Annualised	Orbis Japan (Yen)	TOPIX Index	Avg Japan Equity Fund***	Quartile Ranking	Orbis Japan (Euro)	TOPIX hedged into euro
Since Inception (1 Jan 1998)	5.3	(1.8)	(2.2)	1		
Since Inception (1 Jan 2003)					3.5	3.2
Latest 10 years	0.7	(4.9)	(6.4)	1		
Latest 5 years	(5.2)	(7.3)	(9.1)	1	(5.3)	(5.2)
Latest 3 years	(13.4)	(19.1)	(20.9)	1	(15.1)	(17.6)
Latest year	(20.7)	(15.2)	(14.0)	4	(21.8)	(15.0)
Calendar year 2009	9.8	7.6	8.9		7.7	8.4
Not annualised						
Year to date	(10.2)	(10.4)	(10.0)		(11.3)	(10.3)
Month to date	(6.9)	(5.2)			(7.1)	(5.2)
Risk Measures (Since inception	, month end pr	rices)				
Maximum drawdown	52%	56%	64%			
Annualised monthly volatility	19.3%	18.3%	20.9%			
Beta vs TOPIX	0.9	1.0	1.0			
Tracking error	11.1%	0.0%	7.8%			

The Orbis Japan Equity (Euro) is a fund of Orbis SICAV, a Luxembourg Part I UCITS, which is the only Orbis Investment company admitted for public marketing in Luxembourg. Collective Investment Schemes (CIS) are generally medium to long-term investments. The value of participatory interests may go down as well as up and past performance is not necessarily a guide to the future. Fluctuations or movements in exchange rates may cause the value of underlying international investments to go up or down. CIS are traded at ruling prices and can engage in borrowing and scrip lending. A schedule of fees and charges and maximum commissions is available on request from Allan Gray Unit Trust Management Limited, a member of the Association for Savings & Investments SA. Commission and incentives may be paid by investors to third parties and if so, would be included in the overall costs. The Fund is priced weekly. Figures quoted are for the periods indicated for a ¥1,000 and €10 investment, using NAV-NAV prices, with income distributions reinvested Performance is quoted in yen and euro currency terms. A prospectus is available on request from Allan Gray Unit Trust Management Limited. Certain capitalised terms are defined in the Prospectus. Returns are net of fees, include income and assume reinvestment of dividends. While we have endeavoured to ensure the accuracy of the information herein, such information is not guaranteed as to accuracy or completeness. *Prior to 29 November 2002 this Fund was a British Virgin Islands investment company, Orbis Japan Equity (Yen) Fund Limited. **Sector Average Fund – Data Source © 2010 Morningstar, Inc. All Rights Reserved. Such information (1) is proprietary to Morningstar and/or its content providers; (2) may not be copied or distributed; and (3) is not warranted to be accurate, complete or timely. Neither Morningstar nor its content providers are responsible for any damages or losses arising from any use of this information. ***The latest Morningstar data for 26 August 2010 has been extended to reflect the move in the TOPIX through 31 August 2010 for periods greater than one month. Returns for shorter periods are not shown as high price volatility and late fund reporting may cause them to be significantly restated. Ratings descriptions are available from www.fundsinsights.com and www.obsrglobalfundratings.com. TOPIX Total Return Index data source is Tokyo Stock Exchange.

The value of shares of the Fund may go down as well as up and past performance is not necessarily a guide to the future. When making an investment in the Funds, an investor's capital is at risk The Orbis Global Equity and Optimal Strategies are now accepting subscriptions from new, qualified investors. The Orbis Leveraged Strategy remains closed. The Orbis Asia ex-Japan Equity Fund and the Orbis Africa Equity (Rand) Fund are open to existing Orbis investors only. The Japan Equity Strategy remains open to existing and new investors. For more details, please visit our website

Orbis Investment Management (B.V.I.) Limited

Contact: clientservice@orbisfunds.com	Telephone: +1 (441) 296 3000	www.allangray.co.za
---------------------------------------	------------------------------	---------------------